

ZERO ROUND SUSPENSION

D81630-30K-TIM

GENERAL

Series: Zero Shapes
Subseries: Zero Round
Brand: Panzeri
Division: Design
Mounting Type: Suspension
Mounting Location: Ceiling
Subcategory: Pendant

Mounting Type: Suspension

Mounting Location: Ceiling

Subcategory: Pendant

PHYSICAL

Shape: Round

Diameter (mm): 970

Diameter (in): 38 $\frac{3}{1_{16}}$ Height (mm): 30

Height (in): 1 $\frac{3}{1_{16}}$ Max. Overall Height (mm): 5030

Max. Overall Height (in): 198 $\frac{1}{1_{16}}$ Weight (kg): 1.43

Weight (lbs): 3.15

Fixture Material: Aluminum

ELECTRICAL

Input Wattage Range: 30 - 49 W

ELECTRICAL
Input Wattage Range: 30 - 49 W
Lamp Type: LED
Input Wattage (W): 45
Dimming: Non-Dimmable
Driver Type: Constant Voltage - Universal
Driver Class: Class 2
Input Voltage (V): 120

Input Voltage (V): 120

LED

Delivered Lumen Range: 3000 - 4999 lm

Color Temperature (°K): 3000

Max. Delivered Lumen (lm): 4079

CRI: >90 CRI

Efficiency (%): 82.45

Efficacy (lm/w): 109.93


Lamp Life (hrs): 50000

OPTICAL

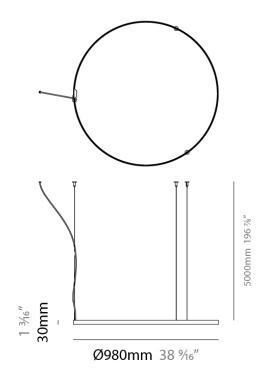
Optic°: Diffused

RATINGS AND CERTIFICATIONS

Certified By: CSA Certified to UL and CSA Standards
IP rating: IP20











ZERO ROUND SUSPENSION

D81636-30K-TIM

GENERAL

| Series: Zero Shapes | |
|----------------------------|--|
| Subseries: Zero Round | |
| Brand: Panzeri | |
| Division: Design | |
| Mounting Type: Suspension | |
| Mounting Location: Ceiling | |
| Subcategory: Pendant | |
| | |

| Division: Design |
|---|
| Mounting Type: Suspension |
| Mounting Location: Ceiling |
| Subcategory: Pendant |
| PHYSICAL |
| Shape: Round |
| Diameter (mm): 730 |
| Diameter (in): 28 ³ / ₄ |
| Height (mm): 30 |
| Height (in): 1 ³ / ₁₆ |
| Max. Overall Height (mm): 5000 |
| Max. Overall Height (in): 196 $\frac{7}{8}$ |
| Weight (kg): 1.12 |
| Weight (lbs): 2.47 |
| Diffuser: opal |
| Fixture Material: Aluminum |
| ELECTRICAL |
| Lamp Type: LED |
| Input Wattage (W): 34 |

| ELECTRICAL |
|------------------------------|
| Lamp Type: LED |
| Input Wattage (W): 34 |
| Total Output Wattage (W): 34 |
| Dimming: Non-Dimmable |
| Input Voltage (V): 120 |
| Lamp Voltage (V): 24 |


LED

| Color Temperature (°K): 3000 | |
|---------------------------------|--|
| Max. Delivered Lumen (lm): 3710 | |
| Nominal Lumen (lm): 4500 | |
| CRI: >90 CRI | |
| Efficiency (%): 82.4 | |
| Efficacy (lm/w): 109.2 | |
| Lamp Life (hrs): 50000 | |

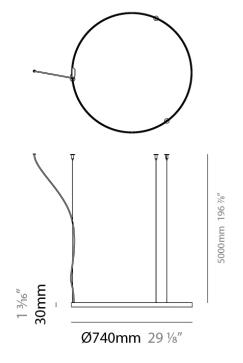
OPTICAL

RATINGS AND CERTIFICATIONS

| Certified By: CSA C | ertified to U | L and CSA Sta | ndards |
|---------------------|---------------|---------------|--------|
| ID rating: ID20 | | | |









LEGEND

| <u></u> | floor-mounted | ¥ | pivotable | * | special LED (upon request) RGB, RGBW, tunable, gold+, meat+, art+, fashion+ |
|---------------|--|----------|---|------------|--|
| 7 | wall and ceiling: recessed and surface mounted | J | rotating | 0 | warm dim / natural dimming LED |
| \uparrow | ceiling-mounted and wall-mounted | æ | illuminate tilted | 0 | rechargeable battery powered |
| \rightarrow | wall-mounted | T | color of suspension cable | <u></u> | fixture with natural vivid LED (upon request) |
| Y | omni-directional light distribution | ↓ | length of suspension cable | CRI | color rendering index |
| | direct light distribution | | reflector degree selection | (K) | color temperature |
| X | direct/indirect light distribution | S | super spot | LM | lumen (luminous flux) |
| Y | indirect light distribution | * | lens | ₩ | efficacy (lumens per watt) |
| | asymmetric light distribution | 8 | lens pack | UGR | Unified Glare Rating (UGR) range from 5-40 |
| | aura light distribution | 0 | shine ring | * | marine grade (AISI 316 stainless steel) |
| R | round wall or ceiling cut-out | 0 | integrated shine ring with diffuser | 30 | walk on |
| \Box | square wall or ceiling cut-out | | free individual colors 01-29 | 9 | drive on |
| 4 | the supplied jig specifies the cutout dimensions | Ċ | individual colors: 00 (free of charge), 01-25 (extra charge) | DSC | Dark Sky Compliance |
| d *.* | minimum distance (meters) lamp - object | • | luminaire part to be colored (F1) | Ġ | Americans with Disabilities Act (less than 4" off the wall located between 27"-84" from floor) |
| $\hat{\pm}$ | recessed depth | | luminaire part to be colored (F2) | | lamp protected against explosion |
| <u></u> | ceiling thickness in mm | | luminaire part to be colored (F3) | | blown glass using traditional methods by master glass blower |
| 1 | ceiling thickness selection | | luminaire part to be colored (F4) | ♦ ® | acoustic material |
| | dimmable DP (phase), DV (0-10V), DD (dali), DS (step-dim) | | luminaire part to be colored (F5) | | protection class I, protection insulation |
| | included or excluded LED driver/transformer/ control gear | | color of 3-circuit adaptor | | protection class II, protection insulation |
| ४ | separately switchable | \odot | indirect diffuser | | ETL Certified to UL and CSA Standards |
| 9 | sensor | 0 | direct diffuser | c∰. | UL Certified to UL and CSA Standards |
| | remote control | \oplus | ball-proof (upon request) | (1) | CSA Certified to UL and CSA Standards |
| 9 | available upon request | 0 | accessory | Z | Certified for North American Standards |

IP RATING

| IP20 | protected against ingress of solid bodies greater than 12.5mm (finger) |
|------|---|
| IP33 | protected against ingress of solid bodies greater than 2.5mm protected against sprays of water up to 60 degrees from the vertical (rain) |
| IP40 | protected against ingress of solid bodies greater than 1mm (wire) no protection against the ingress of moisture |
| IP43 | protected against ingress of solid bodies greater than 1mm (wire) protected against sprays of water up to 60 degrees from the vertical (rain) |
| IP44 | protected against ingress of solid bodies greater than 1mm (wire) protected against water splashed from all directions |
| IP54 | protected against limited ingress of dust (wet rooms/covered outdoor areas) protected against water splashed from all directions |
| IP65 | protected against ingress of dust protected against jets of water |
| IP66 | protected against ingress of dust protected against powerful jets of water or heavy seas |
| IP67 | protected against ingress of dust protected against immersion of water between 15cm - 1m for 30 minutes |
| IP68 | protected against ingress of dust protected against immersion of water under pressure for long periods |

IK RATING

| protected against 0.14 joules impact (equivalent to 0.25kg mass dropped from 56mm above the surface) |
|--|
| protected against 0.2 joules impact (equivalent to 0.25kg mass dropped from 80mm above the surface) |
| protected against 0.35 joules impact (equivalent to 0.25kg mass dropped from 140mm above the surface) |
| protected against 0.5 joules impact (equivalent to 0.25kg mass dropped from 200mm above the surface) |
| protected against 0.7 joules impact (equivalent to 0.25kg mass dropped from 280mm above the surface) |
| protected against 1 joules impact (equivalent to 0.25kg mass dropped from 400mm above the surface) |
| protected against 2 joules impact (equivalent to 0.5kg mass dropped from 400mm above the surface) $$ |
| protected against 5 joules impact (equivalent to 1.7kg mass dropped from 300mm above the surface) $$ |
| protected against 10 joules impact (equivalent to 5.0kg mass dropped from 200mm above the surface) |
| protected against 20 joules impact (equivalent to $5.0 kg$ mass dropped from $400 mm$ above the surface) |
| |